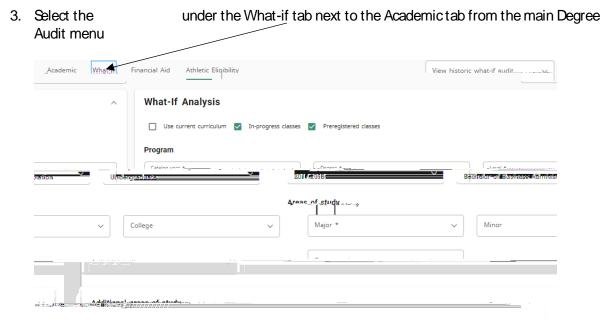


Degree Works What If Scenarios


Degree Works allows a student to create a What If scenario to see how Program of Study changes could impact degree completion. This is a helpful tool if a student is deciding between majors, program concentrations, or minors.

Note: The information provided in a What If scenario offers generic advice regarding a change of Program of Study. The What If scenario does not replace an official declaration of a Change of Major. If a or to initiate the update process.

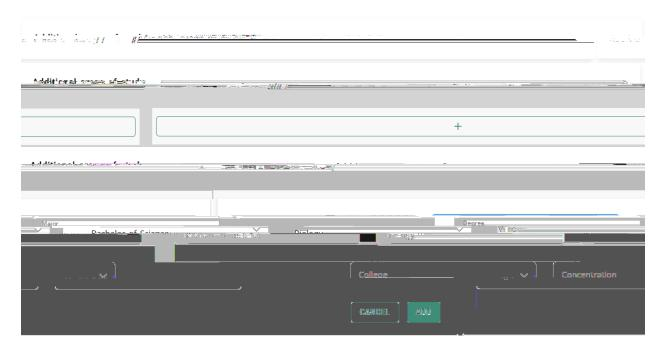
- 1. Access Degree Works via the UNA Portal. Click on the Academics tab and select Degree Works under the Degree Planning link.
- 2. Once you have logged into Degree Works, you will be taken to your Degree Audit Worksheet.



4. The What If scenario requires that you enter the appropriate combination of catalog year, degree program, major, and concentration if necessary.

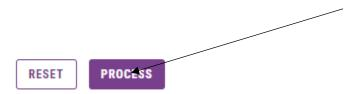


5. If a student is wanting to seek a 2nd degree, major, or certificate, they will select the program button (+) and adding the additional program.



6. Once all What If scenario information is entered into the appropriate fields the scenario.

to run



7. The What If scenario will populate an audit worksheet showing a student how completed courses and currently enrolled courses will apply to a given What If scenario.

Note: What If scenarios are not saved in the Degree Works system.

8. The What If scenario page also allows a student to see how future courses may apply to their current degree program or to a given What If scenario. If a student wishes to review how future